
Scales and Arpeggios (Disney): 1c

G




 \mathbf{C}


 \mathbf{E}

 \mathbf{C}

 \mathbf{E}

 \mathbf{C}





NOTE: Suggested practice procedure. This is a Note Recognition chart. The purpose is to assist you in learning to put sheet music notes with piano notes. Here's a suggested set of steps to follow as you MEMORIZE this tune:

- -First, play the tune in Musescore and LISTEN to it. "Get it in your ear."
- -Second, play through each line seperately and find a comfortable fingering.
- -Third, play through the top line and SAY THE NOTES as you play them. This will connect your brain and ear to the notes.
- -Fourth, follow the same procedure with the left hand notes (Bass Clef).
- -Fifth, play the melody along with the Musescore track. You may have to adjust tempo.
- -Sixth, play the Bass Clef part with Musescore.
- -Seventh step. Play the entire piece along with Musescore track.
- -Eighth step. MEMORIZE the entire piece and play it for your friends.